



# **PRODUCT SHEET**

DIAMETER	2500 MM
INLET HEIGHT	2200 MM
OVERALL HEIGHT	2380 MM



Tank as seen in Birch Grey

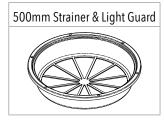
# PRODUCT CODE: PTRNWA2200

## 2,200GAL /10,000L WATER TANK

## **FEATURES**

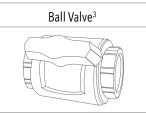
- Fully self supporting roof (no internal poles or frames)
- Manufactured from proven UV stabilised Australian standard materials (tested in the field for over 25 years)
- Manufactured in computerised ovens (not open flame)
- Ribbed sidewall (extra strength)
- Thicker walls at base (supports pressure)
- Poly fused & welded fittings (stops fitting split)

#### FREE INCLUSIONS<sup>1</sup>







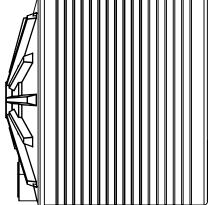


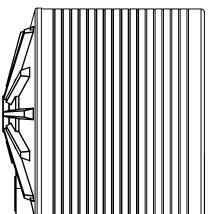
- <sup>1</sup> Additional fittings are available on request
- <sup>2</sup> Poly Fused & Welded Fitting sizes are available in 1", 1.5" and 2"
- $^3$  Ball Valve sizes are available in 1", 1.5" and 2"
- \*Inclusions may change without notice, check with sales prior to ordering

### **COLOURS AVAILABLE**

CB Surf Mist	Birch Grey (CB Dune)	CB Shale Grey	Armour Grey (CB Windspray)	CB Wallaby	CB Basalt	Slate Grey (CB Woodland Grey)
CB Monument	Black (CB Night Sky)	Mountain Blue (CB Deep Ocean)	Metal Grey (CB Ironstone)	CB Cove	Evening Haze	Merino Beige (CB Paperbark)
Gully	CB Jasper	Smooth Cream (CB Classic Cream)	Desert Haze (CB Sandbank)	Wheat	Earthtone (CB Bushland)	CB Mangrove
				NB: COLORBOND® and colour names a	re registered trademarks of BlueScope Steel Li	mited®. Colour names, shown in brackets, are
Mist Green (CR Pale Fucalym	t) Rivergum (CR Wilderness)	Heritage Green (CB Cottage Green)	Heritage Red (CR Manor Red)	trademarks of BlueScope Steel Limited). Colours may vary due to screen and printer calibrations.		



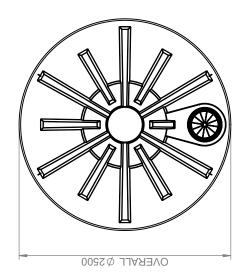


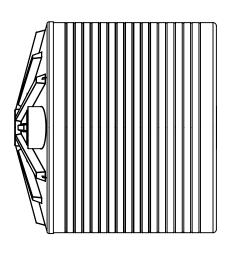




PRODUCT CODE:

DESCRIPTION: 2,200GAL /10,000L WATER TANK PTRNWA2200





INLET HEIGHT 2200

OVERALL HEIGHT 2380

S	1
p	
9	1
	u .

Nu-Tank Pty Ltd	2200 Gallon	/ify 1.0	2e 23°c	AS/NZS 4766
Manufacturer's Name	Tank Capacity	Maximum Specific Gravity	Maximum Design Service Temperature	Standard